

## **BOND PLANNING UPDATE** Community Forum June 5, 2023

# AGENDA



Input and Feedback



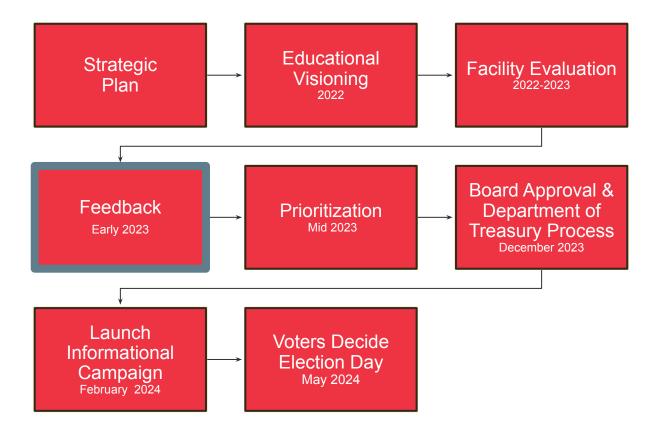
### / Financials







## PROCESS



# STRATEGIC PLAN

#### **MISSION STATEMENT:**

St. Johns Public Schools will provide an educational experience that prepares all students to become individuals who think critically, live purposefully, lead responsibly, communicate persuasively, and serve others generously.

#### **DISTRICT VISION:**

To become schools that embrace change through pursuit, evaluation and celebration of new knowledge and skills. To provide every student with the choice to undertake advanced learning without remediation.

# INPUTAND

# FEDBACK

# FACILITIES EVALUATION

#### 2022-2023

- Assessment of every building / site
- Needs categorized by time horizon
- Evaluating existing conditions & desired educational programming opportunities

# ADMINISTRATION FEEDBACK



### **ENGAGEMENT WITH PRINCIPALS & STAFF**

- High-level discussion about facility challenges
- Evaluated feedback
- Prioritized infrastructure needs + programming opportunities

Many staff requests align with infrastructure needs (classroom updates, technology improvements, etc.)

# PROPOSED IMPROVEMENTS

### **AREAS OF EMPHASIS**

- Safety & Security (entrances, security cameras, access controls)
- Early Childhood Education
- Elementary improvements
  - Infrastructure
  - Interior building finishes
  - Furniture
  - Exterior building improvements
  - Playgrounds
- Middle School / High School
  - Miscellaneous HVAC improvements
  - Auditorium / gymnasium improvements
- Athletic / community facility improvements
- Transportation facility
- Instructional technology

SJPS GOAL: Identify & Prioritize projects to fit within a NO TAX RATE INCREASE future bond proposal





### **ENGAGEMENT WITH PARENTS & COMMUNITY**

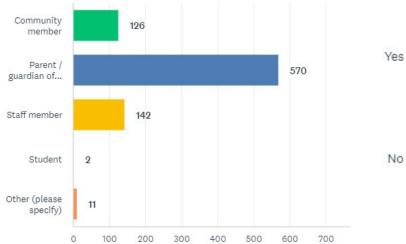
- Surveying about facility challenges and opportunities
- Evaluated feedback
- Prioritize safety and security, infrastructure needs + programming opportunities
- Recent survey from over 700 individuals, typical size

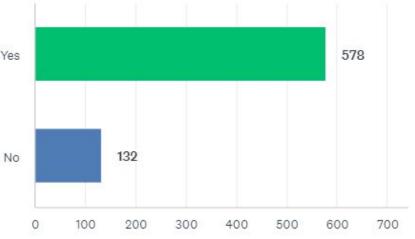


### SURVEY RESULTS

I am taking this survey as a: \_\_\_\_\_

Do you currently have children attending St. Johns?

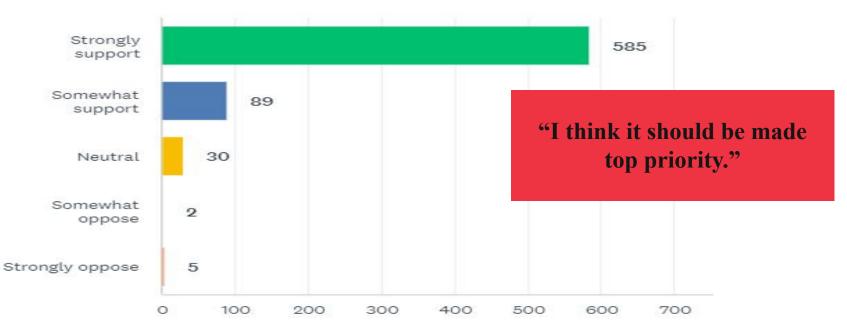






### **SURVEY RESULTS**

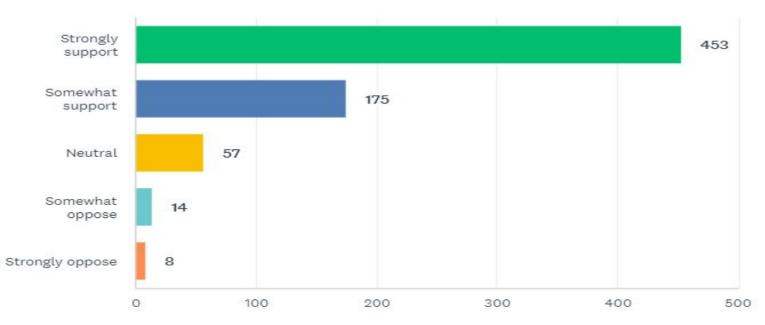
#### Safety & Security Proposed Project Support





#### **SURVEY RESULTS**

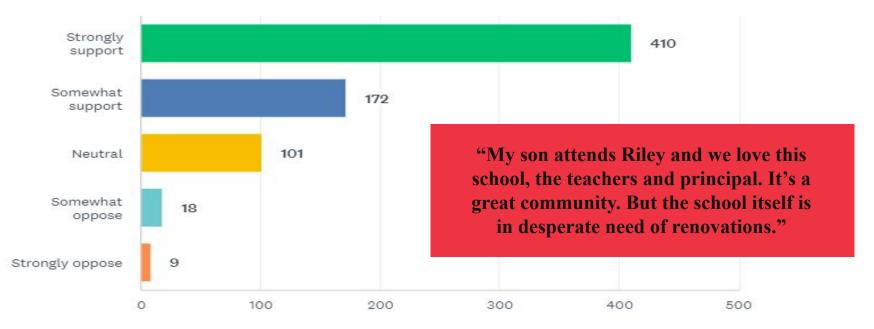
#### Addressing Aging Buildings Proposed Project Support





### SURVEY RESULTS

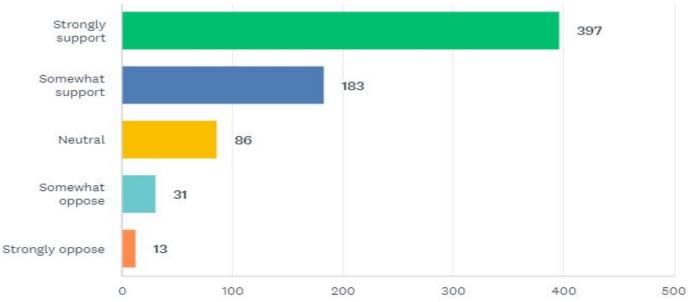
#### Learning Environment Proposed Project Support





#### **SURVEY RESULTS**

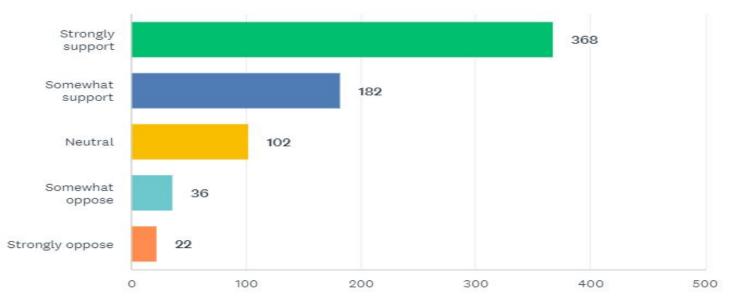
#### **Educational Technology Proposed Project Support**





#### **SURVEY RESULTS**

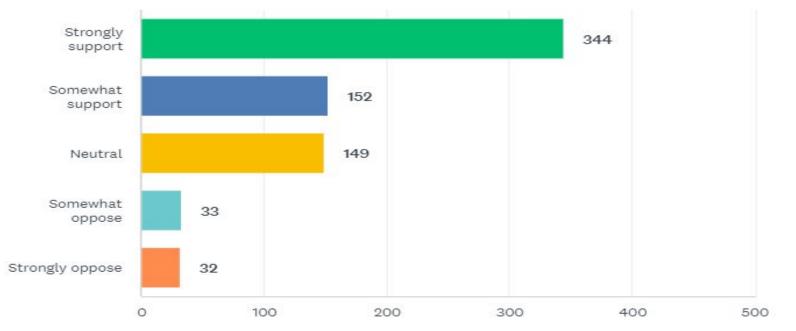
#### Athletic Facilities Proposed Project Support





#### **SURVEY RESULTS**

#### Early Childhood Center Proposed Project Support





### SURVEY RESULTS

#### **Proposed Projects - Rank Highest Priority**

1. Enhance safety & security

- 2. Updating infrastructure
- 3. Updating learning environments
- 4. Updating educational technology
- 5. Build Early Childhood Center
- 6. Enhancing athletic facilities

	• 1	*	2	• 3	▼ 4	• 5	• 6	▼ TOTAL ▼	SCORE -
<ul> <li>Updating infrastructure &amp; building systems</li> </ul>	10	.46% 73	25.36% 177	2 <mark>1.20%</mark> 148					3.79
<ul> <li>Updating learning environments</li> </ul>	7	7.16% 50	25.50% 178			-		698	3.78
<ul> <li>Enhancing athletic facilities</li> </ul>	5	.30% 37	8.60% 60	<b>7.88%</b> 58					2.33
<ul> <li>Updating educational technology</li> </ul>	6	.59% 46	17.05% 119					698	3.44
<ul> <li>Enhancing safety and security</li> </ul>	63	90% 446	15.19% 106						5.21
<ul> <li>Building an early childhood center</li> </ul>	6	.59% 46	8.31% 58						2.45

# FINANCIALS

### WHAT IS A MILL?

The property tax rate in Michigan is referred to as a millage, and it's figured in mills. One mill is equal to 1/1,000 of a dollar. Or, more simply, for every \$1,000 in taxable value, a property owner will pay \$1 in property tax.

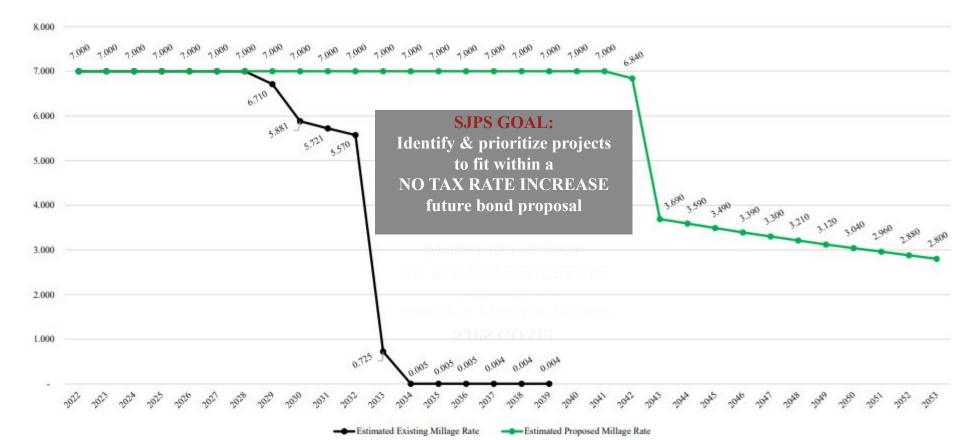
Market Value	Taxable Value (0.5)	Equation	Cost Per Year	
\$100,000	\$50,000	\$50,000/1000 x \$1 =50	\$50.00	
\$150,000	\$75,000	\$75,000/1000 x \$1 = 75	\$75.00	
\$200,000	\$100,000	\$100,000/1000 x \$1 = 100	\$100.00	
\$250,000	\$125,000	\$125,000/1000 x \$1 = 125	\$125.00	
\$300,000	\$150,000	\$150,000/1000 x \$1 = 150	\$150.00	
\$350,000	\$175,000	\$175,000/1000 x \$1 = 175	\$175.00	

## WHAT CAN BOND FUNDS BE SPENT ON?

Purchase of or development of real estate for school buildings?	<b>v</b>
Construction of school buildings or additions?	<b>v</b>
Remodeling of school buildings?	<b>v</b>
Renovations of school buildings and athletic facilities?	<b>v</b>
Repair of school buildings?	x
Maintenance of school buildings?	x
Technology equipment school security improvements?	<b>v</b>
School buses, furnishings, equipment?	<b>v</b>
Playground development and improvement?	<b>v</b>
Energy conservation improvements and asbestos abatement?	<b>v</b>
Salaries and benefits? Curriculum?	x

## HISTORICAL TAX RATE





# INPUTAND

# FEDBACK

# INPUT AND FEEDBACK

### **AREAS OF EMPHASIS**

- Safety & Security (entrances, security cameras, access controls)
- Early Childhood Education
- Elementary improvements
  - Infrastructure
  - Interior building finishes
  - Furniture
  - Exterior building improvements
  - Playgrounds
- Middle School / High School
  - Miscellaneous HVAC improvements
  - Auditorium / gymnasium improvements
- Athletic / community facility improvements
- Transportation facility
- Instructional technology

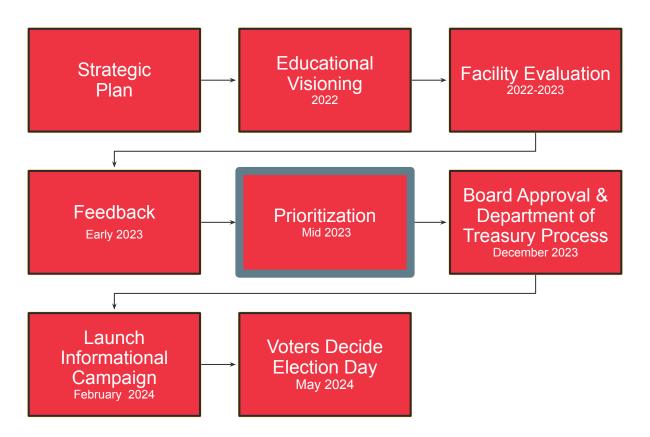
SJPS GOAL: Identify & prioritize projects to fit within a NO TAX RATE INCREASE future bond proposal



# NEXT STEPS

## NEXT STEPS





# NEXT STEPS

### **SYNTHESIZE & PRIORITIZE**

- Board of Education
  - Evaluate comments, feedback
- Planning Team
  - Synthesize comments, feedback establish guiding principles
  - Preliminary cost modeling
  - Prioritize projects with funding available
  - Follow-up community survey in Fall 2023